

DISCLAIMER

This presentation may contain forward-looking statements which can be identified by the context of the statement and generally arise when the Company is discussing its beliefs, estimates or expectations. Such statements may include comments on industry, business or market trends, projections, forecasts, and plans and objectives of management for future operations and operating and financial performance, as well as any related assumptions. Readers of this presentation should understand that these statements are not historical facts or guarantees of future performance but instead represent only the Company's belief at the time the statements were made regarding future events, which are subject to significant risks, uncertainties and other factors, many of which are outside of the Company's control. Actual results and outcomes may differ materially from what is expressed or implied in such forward-looking statements. The Company cautions readers not to place undue reliance on any forward-looking statements included in this presentation, which speak only as of the date made; and should any of the events anticipated by the forward-looking statements transpire or occur, the Company makes no assurances on what benefits, if any, the Company will derive therefrom.

For further information, please contact:

Mr Lim Kai Ching <u>limkaiching@uni-asia.com.sg</u>

Tel: (65) 6438 1800





CORPORATE OVERVIEW









Manage and/or operate assets to enhance asset value and recurrent income.

Acquiring assets at competitive prices.

> Providing to clients solutions relating to alternative assets including ship finance arrangement, sale and purchase arrangement.



Capital returns

- Recurrent income including charter income, hotel income, administration fee income.
- > Ad hoc fee including finance arrangement fee.



BUSINESS SEGMENTS





Investment / Asset
Management of
Ships and
Properties,
Ship Finance
Arrangement



Uni-Asia Shipping



Ship Owning & Chartering



Uni-Asia Capital (Japan)

Investment / Asset Management of Properties in Japan



Uni-Asia Hotels





INCOME EXAMPLE

Four main types of income: 1. Fee Income 2. Investment Returns 3. Hotel Income 4. Interest Income

	Income Type	Non-Consolidated Uni-Asia	Uni-Asia Shipping	Uni-Asia Capital Japan	Uni-Asia Hotels
	Arrangement & Agency Fee	✓		✓	
	Project Management Fee	✓			
me	Brokerage Commission	✓		√	
CO	Incentive Fee	✓		√	
Fee Income	Asset Management & Admin Fee*	✓		✓	
	Charter Income*		✓		
	Hotel Income*			✓	✓
	Interest on Performance Note*	✓			
nent	Realised Gain / (Loss)	✓	✓	✓	
Investment Returns	Fair Value Adjustment	✓		√	
<u>ا چ</u>	Property Rental*	✓			
	Interest Income*	✓		✓	✓

^{*} Recurrent Income



UNI-ASIA CORPORATE PRESENTATION

SHARE INFORMATION					
Bloomberg Code	UNIAF SP				
Share price					

bloomberg Code	UNIAF 3P	
Share price (Closing on 31 Jul 2014)	S\$0.195	
Market Capitalisation	S\$91.6 m	
P/ B value	52%	
NAV per share	US\$0.30	
No. of ordinary shares	469,792,800	
Major shareholders	Yamasa Co., Ltd: Evergreen International S.A.: Executive directors:	33.46% 9.98% 3.73%





FINANCIAL HIGHLIGHTS



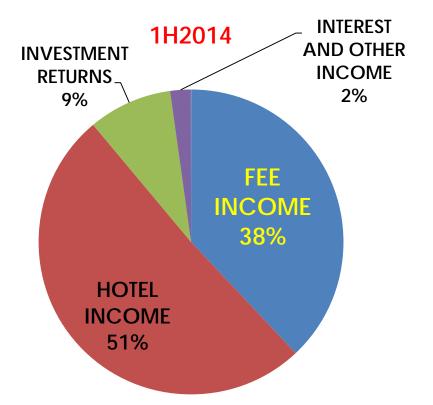
PROFIT & LOSS SUMMARY

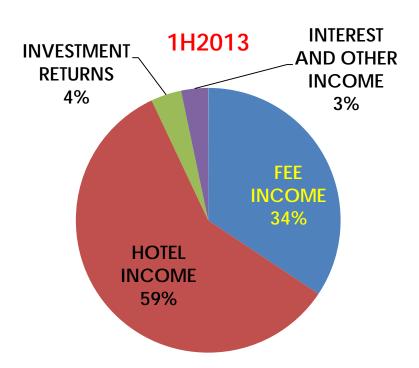
- The Group is in a transition phase in building up a recurrent income base so as to be less reliant on ad hoc income.
- Against this backdrop, the Group achieved a profit level in 1H2014 comparable to 1H2013's bottomline which was aided by ad hoc arrangement fee.

	2 nd Quarter			6 months ended 30 June		
(US\$'000)	2014	2013	% Change	2014	2013	% Change
Total Income	16,714	16,302	3%	33,063	36,553	(10%)
Total Expenses	(14,356)	(15,297)	(6%)	(28,936)	(32,088)	(10%)
Operating Profit/ (Loss)	2,358	1,005	135%	4,127	4,465	(8%)
Profit/ (Loss) for the Period	1,516	338	349%	2,708	3,074	(12%)
Earnings/ (Loss) per Share (US Cents)	0.32	0.06	433%	0.58	0.63	(8%)



TOTAL INCOME COMPOSITION



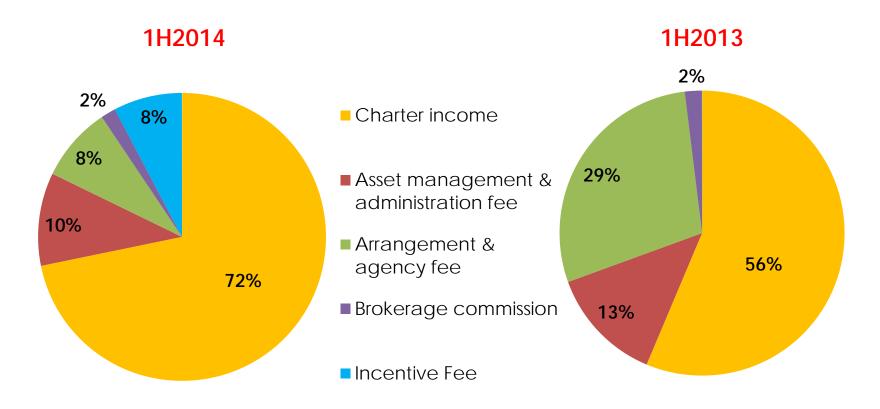


In 1H2014, fee income and hotel income made up 38% (1H2013: 34%) and 51% (1H2013: 59%) of total income respectively.



FEE INCOME COMPOSITION





Recurrent charter income's contribution to fee income increased while ad hoc arrangement and agency fee income's contribution decreased.



UNI-ASIA SHIPPING FLEET

Uni-Asia Holdings Limited

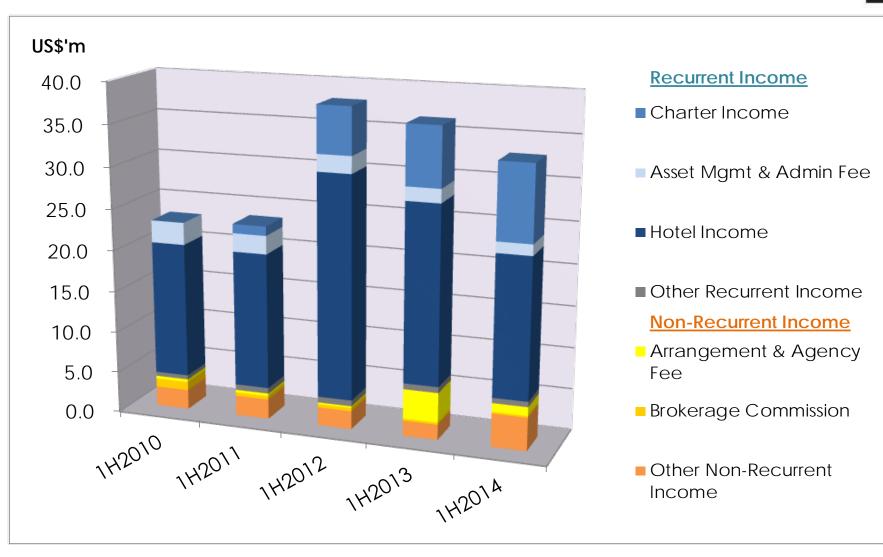
100%

Uni-Asia Shipping Limited

Name of Subsidiary	DWT	Built	Delivered/Delivery	Charter Status
Hope Bulkship S.A.	29,000	May-2011	May-2011	On time charter
100% Karat Bulkship S.A.	28,709	2007	May-2011	On time charter
100% Imperial Bulkship S.A.	29,100	Jun-2012	Jun-2012	On time charter
100% Luna Bulkship S.A.	28,300	2001	Sep-2011	On time charter
Jade Bulkship S.A.	37,000	Jun-2013	Jun-2013	On time charter
100% Jubilee Bulkship S.A.	37,000	Jul-2014	Jul-2014	On time charter
100% Mable Bulkship S.A.	37,000	Newbuilding	1Q 2015	Charterer fixed
Nora Bulkship S.A.	37,000	Newbuilding	1Q 2016	Charterer fixed
51% Regina Bulkship S.A.	37,000	Newbuilding	1Q 2015	Charterer fixed

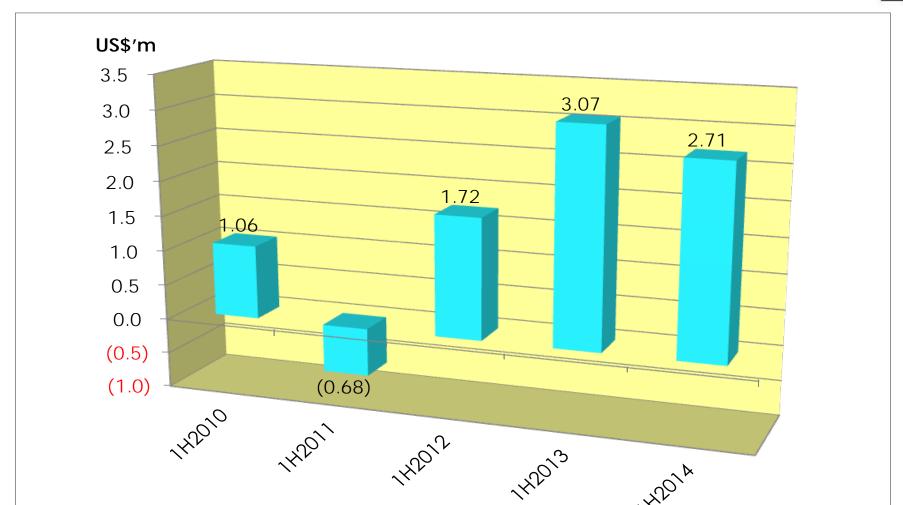








FIRST HALF PROFIT TREND





BALANCE SHEET SUMMARY

(US\$'mil)	As at 30-Jun-14	As at 31-Dec-13	Inc / (Dec)					
Total Assets	243.6	236.1	7.5					
Total Liabilities	102.6	95.9	6.7					
Total Equity	141.0	140.2	0.8					
Total Debt	94.7 *(A)	86.1 *(A)	8.6					
Total Cash	40.5 *(B)	54.9 *(B)	(14.4)					
(Net Debt) / Net Cash	(54.2)	(31.2)	(23.0)					
Total Debt / Total Equity (Gearing)	0.67	0.61	0.06					
NAV per share (US\$)	0.30	0.30	0.00					
*(A): Total Debt includes US\$5.2 mil borrowing secured by the pledged deposits (31 Dec 2013: US\$6.3 mil).								

^{*(}B): Total Cash includes US\$6.2 mil deposits pledged as collateral (31 Dec 2013: US\$7.4 mil).

Total assets and equity increased in 2Q2014.



CASH FLOW STATEMENT SUMMARY

	6 months ended 30 June		
(US\$'000)	2014	2013	
Cash and cash equivalents at beginning of the period	47,566	43,266	
Cash Inflow / (Outflow)			
Operating Activity	1,264	4,385	
Investing Activity	(19,918)	(32,465)	
Financing Activity	4,908	16,405	
Effect of exchange rate changes	447	(1,168)	
Net Cash Inflow / (Outflow) for the period	(13,299)	(12,843)	
Cash and cash equivalents at the end of the period	34,267	30,423	

Cash used in investing activities were for ship and property investments made in 1H2014, including the Group's investment in a commercial office development project in Hong Kong.



GROUP REVENUE AND PROFIT BREAKDOWN

3 business segments contributed to the Group's profit

		2	nd Quarte	er	6 mont	hs ended	30 June
(US\$'000)		2014	2013	% Change	2014	2013	% Change
Non-consolidated Uni-Asia	Revenue	2,642	1,439	84%	5,786	4,282	35%
Investment & Asset Management of Ships and Properties in China/Hong	Net Profit/(Loss)	(19)	(926)	98%	601	(459)	231%
Uni-Asia Shipping Ltd.	Revenue	4,282	3,961	8%	9,013	9,163	(2%)
Ship Owning & Chart ering	Net Profit/(Loss)	265	311	(15%)	1,049	2,392	(56%)
99.5% Uni-Asia Capital (Japan) Ltd.	Revenue	1,815	1,901	(5%)	2,233	3,741	(40%)
Investment & Asset Management of Properties in	Net Profit / (Loss)	1,288	519	148%	1,250	832	50%
100% Uni-Asia Hotels Ltd.	Revenue	8,509	9,591	(11%)	17,056	20,479	(17%)
Hot el Operation in Japan	Net Profit/(Loss)	(20)	429	(105%)	(196)	297	(166%)
	Revenue	16,714	16,302	3%	33,063	36,553	(10%)
Group Total	Net Profit / (Loss)	1,516	338	349%	2,708	3,074	(12%)



NON-CONSOLIDATED UNI-ASIA

Returns from distressed debt investments boosted 1H2014 turnover.

	2	nd Quarter		6 month	ns ended 30	June
(US\$'000)	2014	2013	Change	2014	2013	Change
Turnover	2,642	1,439	1,203	5,786	4,282	1,504
Fee Income	2,236	1,519	717	3,406	4,583	(1,177)
Investment Returns	38	(502)	540	1,637	(1,153)	2,790
Interest Income	234	304	(70)	486	628	(142)
Other Income	134	118	16	257	224	33
Expenses	(2,355)	(2,267)	88	(4,816)	(4,557)	259
Profit/ (Loss) from Operation	287	(828)	1,115	970	(275)	1,245
Finance costs	(49)	(85)	(36)	(104)	(155)	(51)
Profit/ (Loss) before Tax	238	(913)	1,151	866	(430)	1,296
Profit/ (Loss) after Tax	(19)	(926)	907	601	(459)	1,060

The numbers above are before consolidation adjustment.



UNI-ASIA SHIPPING LIMITED

1H2014's charter income increases.

Uni-Asia Shipping's operating profit increases when compared to 1H2013's results without the one-off FX hedging gain of US\$1.7 million.

	2	nd Quarter		6 months ended 30 June		
(US\$'000)	2014	2013	Change	2014	2013	Change
Turnover	4,282	3,961	321	9,013	9,163	(150)
Fee Income (Charter Income)	4,390	3,619	771	9,016	7,081	1,935
Investment Returns	(131)	306	(437)	(52)	2,023	(2,075)
Interest Income	1	2	(1)	4	3	1
Other Income	22	34	(12)	45	56	(11)
Expenses	(3,509)	(3,259)	250	(6,915)	(5,971)	944
Profit/ (Loss) from Operation	773	702	71	2,098	3,192	(1,094)
Finance costs	(508)	(391)	117	(1,049)	(800)	249
Profit/ (Loss) before Tax	265	311	(46)	1,049	2,392	(1,343)
Profit/ (Loss) after Tax	265	311	(46)	1,049	2,392	(1,343)

UNI-ASIA CAPITAL (JAPAN) LTD

Investment returns from investments increased UACJ's profit to USD1.25 million

	2nd Quarter			6 months ended 30 June		
(US\$'000)	2014	2013	Change	2014	2013	Change
Turnover	1,815	1,901	(86)	2,233	3,741	(1,508)
Fee Income	357	581	(224)	670	1,305	(635)
Hotel Income	-	847	(847)	-	1,787	(1,787)
Investment Returns	1,457	473	984	1,561	644	917
Interest Income	-	-	-	1	1	-
Other Income	1	-	1	1	4	(3)
Expenses	(479)	(1,163)	(684)	(923)	(2,410)	(1,487)
Profit/ (Loss) from Operation	1,336	738	598	1,310	1,331	(21)
Finance costs	(47)	(217)	(170)	(53)	(493)	(440)
Profit/ (Loss) before Tax	1,289	521	768	1,257	838	419
Profit/ (Loss) after Tax	1,288	519	769	1,250	832	418



UNI-ASIA HOTELS LIMITED

Lower revenue due to reduced hotels under operations.

	2	nd Quarter		6 months ended 30 June		
(US\$'000)	2014	2013	Change	2014	2013	Change
Turnover	8,509	9,591	(1,082)	17,056	20,479	(3,423)
Hotel Income	8,440	9,113	(673)	16,838	19,900	(3,062)
Other Income	69	478	(409)	218	579	(361)
Expenses	(8,495)	(9,125)	(630)	(17,203)	(20,113)	(2,910)
Profit / (Loss) from Operation	14	466	(452)	(147)	366	(513)
Finance costs	(7)	(9)	(2)	(14)	(18)	(4)
Profit/ (Loss) before Tax	7	457	(450)	(161)	348	(509)
Profit / (Loss) after Tax	(20)	429	(449)	(196)	297	(493)
Occupancy Rate	81.8%	81.0%	0.8%	81.8%	80.7%	1.1%
No. of hotels operated	9 ⁽¹⁾	10		9 ⁽¹⁾	10	

⁽¹⁾ Excluding Hotel Vista Grande Osaka which was changed to Brand License The numbers above are before consolidation adjustment.



GROUP ASSET ALLOCATION

z	
교은	
AZATA	
POP	
FOR S	
JOF	ď

					200
(US\$'mil)	<u>30-Jun-14</u>	31-Dec-13	3.9%		23
Maritime Investment	153.4	144.6	3.970		<u>30-Jun-2014</u>
Non-current assets					
Investments	26.1	25.4			■ Morting o
Deposits for purchase of vessels	16.3	6.9	16.6%		■ Martime Investment
Loan to vessels owning companies	5.1	6.5	10.070		investment
Property, Plant and Equipment (Vessel related	d) 102.0	103.7			■ Property
Current assets			14 50/		Investment
Loan to vessels owning companies	3.9	2.1	16.5%	63.0%	-0.1.10.1
Property Investment in Hong Kong and China	19.4	8.5		03.070	Cash and Cash
Non-current assets	17.4	0.5			Equivalents
Investment property	4.6	6.3			Others
Investment in joint investment company	14.8				
,					
Property Investment in Japan	20.8	18.7	4.0%		
Non-current assets	F 0	2.7	4.0%		31-Dec-2013
Investment property	5.2				01 000 1010
Investments	5.3				■ Maritime
Loan to SPCs	1.0				Investment
Property, Plant and Equipment (Hotel)	7.8	7.6	23.3%		
Current assets	1 5	1 5			■ Property
Investment	1.5	1.5			Investment
Cash and Cash aquivalents (Froe Cash)	34.3	47.5	11.5%	61.2%	■ Cash and Cash
Cash and Cash equivalents (Free Cash) Deposit pledged as collateral	54.5 6.2		11.570	01.270	equivalents
Deposit pleaged as collateral	0.2	7.4			•
Others	9.5	9.4			■ Others
2 2.3	7.0	7.4			
Total	243.6	236.1			





BUSINESS DEVELOPMENT



SHIPPING BUSINESS

Ship Owning Portfolio

- On 31 July 2014, the 6th vessel owned by Uni-Asia Shipping was delivered and chartered out.
- Following this delivery, 6 out of 9 ships under Uni-Asia Shipping are seaborne and contributing to the Group's charter income.



PROPERTY BUSINESS

Hong Kong Property Business

- The Group's 2nd Hong Kong property redevelopment project, in which the Group's proportionate share is around 13.3% or HKD80.0 million (around USD10.4 million), is progressing as scheduled.
- The property redevelopment project is located at 650 Cheung Sha Wan Road in Hong Kong.
- The land will be developed into a commercial office building to be completed by 2017.



Current building on the land before demolition



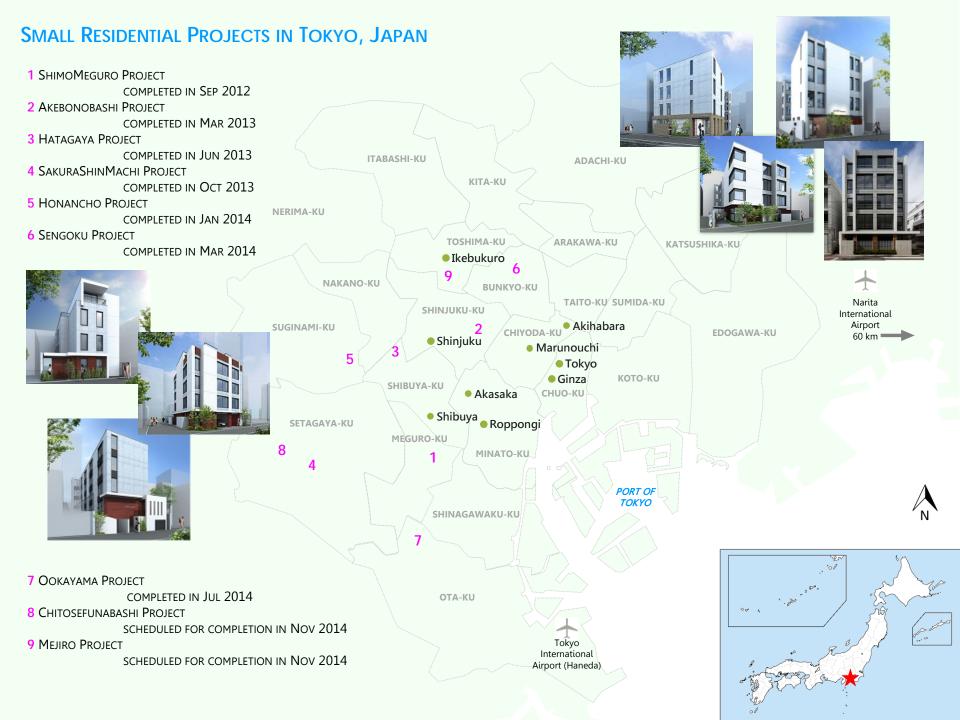
PROPERTY BUSINESS

Small Residential Property Business in Japan

 The Group continues to expand small residential projects in Tokyo, with 1 project sold this year, 3 projects completed and looking for buyers, 2 projects under construction and a few pipeline deals.







HOTEL OPERATING BUSINESS

List of hotels we operate / grant brand license to

	Hotel	Location	Ownership	Number of Rooms	Business Type ⁽¹⁾	Opening/Acquisition	Original Opening	Major Customers
	поцеі	LUCATION	Ownership	Number of Rooms	business Type**	Opening/Acquisition	Original Opening	Major Gustoniers
1	Hotel Vista Sapporo Nakajima Kohen	Sapporo, Hokkaido	Corporate Ownership	113	Lease	December-06	-	Business traveller
2	Hotel Vista Kamata Tokyo	Kamata, Tokyo	J-REIT	105	Lease	June-06	May-91	Business traveller
3	Hotel Vista Atsugi	Atsugi, Kanagawa	Corporate Ownership	165	Lease	September-07	-	Business traveller
4	Hotel Vista Ebina	Ebina, Kanagawa	Private Fund	176	Lease	October-08	-	Business traveller
5	Hotel Vista Shimizu	Shimizu, Shizuoka	Private Fund	152	Lease	March-07	-	Business traveller
6	Hotel Vista Premio Kyoto	Kyoto, Kyoto	Corporate Ownership	84	Lease	December-13	April-11	Tourist
7	Hotel Vista Premio Dojima	Dojima, Osaka	Private Fund	141	Operation	August-07	August-90	Business traveller
8	Hotel Vista Grande Osaka	Soemoncho, Osaka	Private Fund	304	Brand license	November-08		Tourist
9	Hotel Vista Kumamoto Airport	Kumamoto, Kumamoto	Uni-Asia Capital (Japan)	139	Own/operation	January-08	<u>-</u>	Business traveller
10	Hotel JAL City Naha	Naha, Okinawa	J-REIT	304	Lease	October-11	June-06	Tourist
	Total			1,683				

Note

1) Business Type

Lease: Our hotel operating subsidiary leases-in a hotel from an owner and operates.

Operation: Our hotel operating subsidiary operates the hotel under a operating contract.

Brand license: "Hotel Vista" name been licensed to an operator.





HOTEL OPERATING BUSINESS





Growth Drivers for Uni-Asia Holdings Limited

Uni-Asia Shipping Expand fleet of vessels to enhance recurrent chartering income

Non-consolidated
Uni-Asia

- Combination of structured finance fees and recurring services fee income
- Expand vessel fleet under vessel co-investments
- Invest in small residential property development projects in Japan
- Invest in property development projects in Hong Kong

Uni-Asia Capital (Japan)

- Manage small residential property development projects in Japan
- Offer property integrated services

Uni-Asia Hotels

- Increase profitable hotel operating contracts
- Enhance business promotion efforts to increase hotel occupancy rates





THANK YOU

